## NAD Technical Bulletin T763

## Product: A/V Receivers Hardware Technical Bulletin: T763-H2004-02

*Date:* June 15, 2004 *Note:* 

Subject: Flat Ribbon Cables


Previous T.B.'s required:

YES
NO

**DESCRIPTION:** The unit may be experiencing intermittent audio or display. The unit may not always power up.

**REASON:** The flat ribbon cables, primarily the ones running from the front panel but may include all flat ribbon cables. They may have intermittent contact due to oxidization.

SOLUTION: Clean all ribbon connectors using an eraser or preferably a non alcohol based cleaner which will leave no residue. See figures 1, 2 and 3.




Locate and remove the ribbon cables, front panel cables shown.






## **Technical Bulletin** T763

## Product: A/V Receivers Hardware Technical Bulletin: T763-H2004-02



Ribbon cables are easily unplugged from these connectors.

Figure 2



Clean the ends of the ribbon cables with eraser or non alcohol based cleaners.

Figure 3

Contact: NAD Electronics International 633 Granite Court Pickering, ON Canada L1K 3K1 Voice: 905-831-0799 FAX 905-837-6357 www.nadelectronics.com