

## Technical Bulletin T773

Product: A/V Receiver

Hardware Technical Bulletin: T773-H2005-05R

Date: Subject: Static protection for

muting transistors

*Note:* Implemented in production from serial number: R49T77302671

Previous T.B.'s required: Revised from T773-H2005-05

□ YES

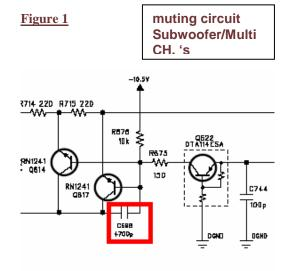
■ NO

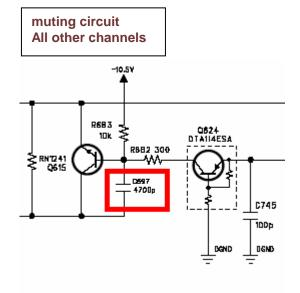
DESCRIPTION: You may have the complaint that the subwoofer or other channels are popping when switching inputs or when turning on and off.

REASON: The channel that is popping may have a muting transistor damaged due to an external source or subwoofer causing static damage to the transistor.

SOLUTION: Replace the transistor and install a 4700 pF capacitor between the base and collector on the pre amp pc board, as shown in the following two schematics. The use of a surface mount capacitor is recommended. Placing the capacitor on the bottom of the board between the base and collector of each muting transistor is preferred. See figure 2 on page 2.

Note: It is recommended to install this capacitor to each channel's muting transistor. The following are the designations of the muting transistors, Q608,Q609,Q610,Q611,Q612,Q613,Q615,Q617 and Multi source muting transistors Q632,Q633.








## Technical Bulletin T773

Product: A/V Receiver
Hardware Technical Bulletin: T773-H2005-05R

## Figure 2



4700pF surface mount capacitor between base and collector pins of muting transistor on the pre amp pc board

Contact:

NAD Electronics International 633 Granite Court Pickering, ON Canada L1K 3K1

Voice: 905-831-0799 FAX 905-837-6357

www.nadelectronics.com