# Service Manual Portable CD Player

DIGITAL AUDIO

DIGIT/IL MASH \*\*

**SL-S239C** 

#### Colour

(H)...Gray Type

#### Area

Suffix for Model No.	Area	Colour
(P)	U.S.A.	(H)

Please file and use this manual together with the service manual for Model No. SL-S240, Order No. AD9602038C1.

Note: ● This simplified service manual is provided to indicate the main differences between the original model No. SL-S240 (P) and the subsequent model No. SL-S239C (P).

### **CHANGES**

#### ■ CHANGE IN REPLACEMENT PARTS LIST (SL-S240 Service Manual of pages 33, 34.)

**Notes:** • Mentioned in this parts list is only those different from Model No. SL-S240 (P). All other parts are the same as for SL-S240 (P).

• Important safety notice:

Components identified by  $\triangle$  mark have special characteristics important for safety. Furthermore, special parts which have purposes of fire-retardant (resistors), high-quality sound (capacitors), low-noise (resistors), etc. are used. When replacing any of components, be sure to use only manufacturer's specified parts shown in the parts list.

Ref. No.	Change of Part No.			
	SL-S240 (P)	SL-S239C (P)	Part Name & Description	Remarks
TRANSIST	OR(S)			
Q81		2SD1819QRSTX	TRANSISTOR	Addition
DIODE(S)				
D81-83	_	SLC505MCA47H	DIODE	Addition
LCD(S)				
LCD301	RSL5156-L	RSL5157-L	LCD	

#### **△ WARNING**

This service information is designed for experienced repair technicians only and is not designed for use by the general public. It does not contain warnings or cautions to advise non-technical individuals of potential dangers in attempting to service a product. Products powered by electricity should be serviced or repaired only by experienced professional technicians. Any attempt to service or repair the product or products dealt with in this service information by anyone else could result in serious injury or death.

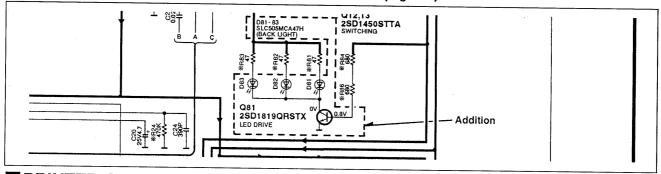
# **Panasonic**®

© 1996 Matsushita Electric Industrial Co., Ltd. All rights reserved. Unauthorized copying and distribution is a violation of law.

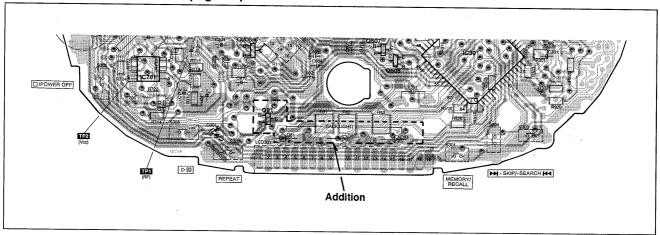
Ref. No.	Change of Part No.			
	SL-S240 (P)	SL-S239C (P)	Part Name & Description	Remarks
CABINET	AND CHASSIS			
5	RFKJLS240P-K	RFKJLS239CPH	BOTTOM CABINET ASS'Y	
7	RYF0402A-K	RYF0402J-H	CD COVER ASS'Y	
12	RFKKLS240P-K	RFKKLS238P-H	INTERMEDIATE CABINET ASS'Y	
PACKING	MATERIAL			
P1	RPK0745	RPK0748	PACKING CASE	
ACCESSO	DRIES			
A1 ※1	RQT3374-P	RFKSLS241CPK	INSTRUCTION MANUAL ASS'Y	
A7		SH-CDC2PPY	CAR ADAPTOR	
A7-1		XBA2C05TB0	FUSE, 500mA (IN CAR ADAPTOR)	△ Addition
A8		SH-CDM8ASY-K	CAR STEREO CASSETTE ADAPTOR	△ Addition

 $\ensuremath{\,\%}$  1: The customer service list and the warranty are included in the instruction manual.

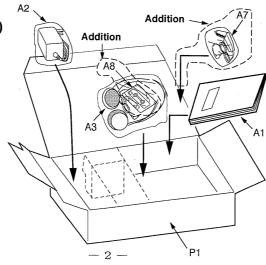
## ■ SCHEMATIC DIAGRAM (SL-S240 Service Manual of page 23.)



## PRINTED CIRCUIT BOARD AND WIRING CONNECTION DIAGRAM (SL-S240 Service Manual of page 24.)



#### ■ PACKAGING (SL-S240 Service Manual of page 34.)



Printed in Japan H960303050 NH/HH